SPEC SHEET



B PANEL180TW













Tuneable white soft light

The **B Panel180TW** is the most versatile powerful and ease of use tunable white panel on the market. The extra battery input can be used for emergency lighting as well. It comes with manual dimming, manual CCT and DMX. Furthermore it has high CRI, making this fixture ideal for theatre, photography and much more.

Applications

- Theatre
- Architainment
- Film & television
- Live entertainment
- Exhibition, museam & shops

Accessories included

- Powercable
- Removable frost, intensifier and gel frame
- Barn doors



SPEC SHEET



Optical

Beam angle	120° fixed angle
Colours	2.700K - 6.000K
Refresh rate	Adaptable 1-20 kHz
Strobe	0-20 Hz
CRI	94,8Ra

Physical

$W \times H \times D$	331 x 238 x 150 mm 13.0 x 9.4 x 5.9 in
$W \times H \times D$ packing	400 x 290 x 190 mm 15.7 x 11.4 x 7.5 in
W x H x D 2 pcs packing	420 x 320 x 410 mm 16.5 x 12.6 x 16.1 in
Net weight	4,8kg 10,6lb
Gross weight	5,7kg 12.6lb
Gross weight 2 pcs	11,9kg 26.2lb
Cooling	Conventional, no fans

Mounting

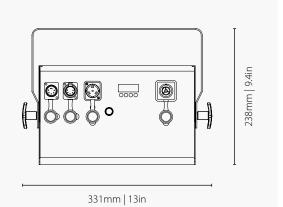
Hanging	3x 13mm hole
Standing	n/a
2nd suspension/safety wire	1x eye on the side top of the fixture to pass a safety wire or carabiner

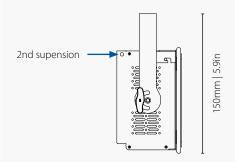
Control

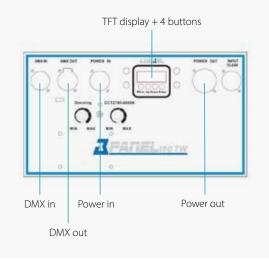
Menu	TFT display with 4 buttons
Control	DMX512, RDM, manual dimming & CCT button
DMX mode	2/3/6 channels
Dimmer mode	16-bit dimming
In/Link	XLR 5-Pin
Zoom	N/A
Movement	One hand tilt locking

Electrical

Fixture rated power	120W
LED engine	180x white SMD LED
Input power	100 – 240V ~ 50/60 Hz Auto switching power supply or battery input 12-24 V DC
In/Link	powerCONTRUE1 max link current: 10A









SPEC SHEET



Photometric data

