



#### **Product Overview**

The Bose® ControlSpace ESP-1240 engineered sound processor is a single-rack-space DSP with an 12x4 analog audio configuration, built-in ESPLink output and an open digital expansion slot ready to accommodate optional Dante™ or AVB network audio cards. This model meets today's strict requirements for high-quality signal processing and control in a cost-effective package. The ESP-1240 is designed for a wide variety of applications ranging from small self-contained projects to larger networked applications.

#### **Product Information**

A built-in digital expansion slot accommodates networking options including Dante™ and AVB audio networking cards for interfacing with other audio products and systems. For standalone applications or convenient service access, a front panel Ethernet connector allows for local configuration and monitoring. Onboard connectivity includes Serial over Ethernet, RS-232, 5 control inputs, 5 control outputs, and an 8-channel Bose ESPLink output for audio connection with Bose PowerMatch® amplifiers.

Any of the elegant Bose wall-mounted user interfaces—including the programmable CC-64 and CC-16 controllers and three simplified zone volume interfaces— can be used to control all Bose networkable devices.

Open architecture configuration and control is enabled using Bose ControlSpace Designer™ software where an ever-expanding list of algorithms and improvements offers a high level of functionality for audio installations. Bose single rack- space ESPs are designed for a wide variety of applications ranging from small self-contained projects to larger networked applications.

### **Applications**

Designed for a wide range of applications, including:

- Auditoriums
- · Houses of worship
- · Resorts and hospitality venues
- Retail stores
- . Schools and universities
- Multi-purpose spaces

### **Key Features**

- High-quality analog circuitry offers both mic and line-level I/ O, operates with ultra-low noise and 115 dB dynamic range
- Advanced digital signal processing supports audio at 48 kHz sample rate/24-bit, uses a floating-point open architecture DSP and operates at low latencies for sound system precision
- Expansion card slot supports the use of accessory networking cards, allowing digital audio to be sent and/or received from other compatible products
- Optional Dante™ and AVB media networking cards allow single rack-space ESP products to closely integrate with Bose or other manufacturers' products and systems
- Bose® ControlSpace® Designer™ software enables a large set of signal processing modules, such as automatic mic mixing, multiband graphic and parametric EQs, Bose loudspeaker libraries, signal generators, routers, mixers, AGCs, duckers, gates, compressors, source selectors and delays
- Front panel RJ-45 Ethernet connection enables localized configuration and monitoring, while enabling network passthrough when using a rear-panel network option card
- Built-in Bose ESPLink output sends up to 8 channels of uncompressed digital audio to ESPLink-equipped Bose PowerMatch® amplifiers
- A variety of control options ControlSpace ESP products are compatible with the programmable Bose CC-64 and CC-16 controllers and three simplified zone volume interfaces, as well as potentiometers and switches built by other manufacturers
- Integration with industry-standard control systems using a comprehensive serial protocol through onboard RS-232 and Ethernet ports

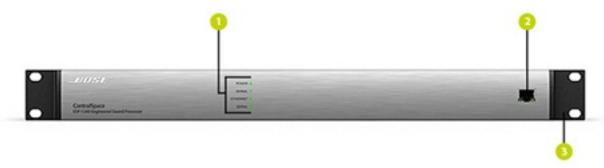





## **Technical Specifications**

<u>-</u>	
Integrated DSP	
Signal Processor	32-bit fixed/floating-point DSP + ARM, 456 MHz
Maximum Calculation	3.6 GIPS / 2.7 GFLOPS
Delay	43 s
Audio Latency	860 μs (analog in to analog out)
A/D and D/A Converters	24-bit
Sample Rate	48 kHz
Audio Performance Specifications	
Frequency Response	20 Hz - 20 kHz (+0.3 dB/-0.1 dB)
THD+N	0.002 % at +4 dBu (A-weighted/20 Hz – 20 kHz)
Channel Separation (Crosstalk)	< -105 dB at +4 dBu input and output level, 1 kHz
Dynamic Range	> 115 dB, A-weighted 20 Hz – 20 kHz, analog through
Audio Inputs	
Input Channels	12 analog (balanced, mic/line level), 16 digital (via option card)
Connectors, Input	3.81 mm Phoenix Contact®, 6-pin
Input Impedance	12 k $\Omega$ @ 1 kHz (with or without phantom power active)
Maximum Input Level	+24 dBu
Equivalent Input Noise	-118 dB at 48 dB gain setting
Phantom Power	+48 VDC, 10 mA, selectable per input
Gain settings	0/14/24/32/48/54/64 dB
Audio Outputs	
Output Channels	4 analog (balanced, line level), 8 ESPLink, 16 digital (via optional card)
Connectors, Output	3.81 mm Phoenix Contact®, 6-pin (analog), EIAJ optical (ESPLink)
Output Impedance	200 Ω
Maximum Output Level	+24 dBu
Control Inputs	
Inputs (Control)	5 analog or digital inputs, 2 kΩ internal pull-up resistor to 5 V, 3.81 mm Phoenix Contact®, 6-pin
Analog Input Voltage Range	0 V to 3.3 V (maximum 5 V)
Digital Input Voltage Range	0 V to 3.3 V (threshold voltage = 1.6 V)
Control Outputs	
Outputs (Control)	5 digital outputs, 3.81 mm Phoenix Contact®, 6-pin
Output Voltage	High: 8 V (open circuit), 2.5 V @ 10 mA;Low: < 1 V @ 100 mA, push-pull
Indicators and Controls	
LED Status Indicators	Power/Status, Signal, Ethernet, Serial (RS-232 + CC-16)
Audio Signal Indication	Green (-60 to -25 dBFS), Yellow (-24 to -3 dBFS), Red (-2 dBFS to Clip)
Electrical Specifications	
Mains Voltage	85 VAC-264 VAC 50/60 Hz
AC Power Consumption	< 15VA typical at 122 °F (50 °C) ambient
Mains Connector	IEC 60320-C14 (Inlet)
Power Dissapation	12 W (41 BTU, 10 kcal)
Physical	
Dimensions	1.7" H x 19.0" W x 8.5" D (44 mm x 483 mm x 215 mm)
Net Weight	5.8 lb (2.6 kg)
Operating Temperature	32 °F - 122 °F (0 °C - 50 °C)
Cooling System	Passive, side venting
General	
PC Configuration Software	ControlSpace® Designer™ software
Network Control	Ethernet (RJ-45),100Mb
Communications Ports	RS-232 (DB9M, DTE), Bose CC-16 (3.81 mm Phoenix Contact®, 3-pin)
Expansion Slots	1 control/audio network
Audio Channel Capacity	56 (12x4 analog, 8 ESPLink out, 16x16 digital with expansion card)
aa.a onamor oapaony	oo ( a.





- 1. LED indicators Power, Signal, Ethernet and Serial indication
- 2. Ethernet connector RJ-45 jack for front panel network connectivity
- 3. Front rack-mount ears For use when securing into rack enclosures

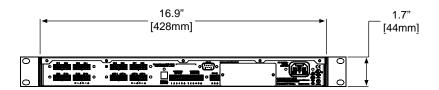


(ControlSpace ESP-880 processor shown, ESP-1240 and ESP-4120 similar.)

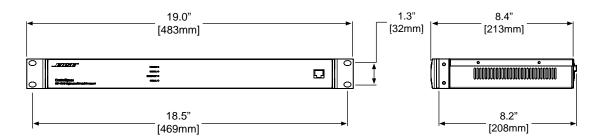
- 1. Analog audio connectors Mic/line-level balanced input and line-level output connectors
- 2. ESPLink output connector For use with ESPLink card-equipped PowerMatch® amplifiers
- 3. Chassis serial number Location for unit serial number
- 4. RS-232 5-wire, RS-232-C (DTE) serial data interface connection
- 5. Digital expansion slot Supports optional digital expansion cards
- 6. AC Mains receptacle Power cord connection (IEC 60320-C14 inlet)
- 7. CC-16 connector Allows Bose® CC-16 zone controller connections
- 8. Control Outputs connector Five general-purpose control outputs
- 9. Control Inputs connector Five general-purpose control inputs



### **Mechanical Diagrams**



**Back View** 



Front View

Right View



#### **Software Information**

Bose® ControlSpace® Designer™ software is used for the design, configuration, real-time operation and monitoring of a system containing selected Bose system electronics and control centers. Using a standard drag-and-drop user interface, ControlSpace Designer software offers the flexibility to quickly and accurately configure signal processing functions within processors, and to develop complex control programming for system operation.

When actively connected to the system ControlSpace Designer software can be used to either control and operate the system in real time for system set-up and optimization, or may be used as a system monitor. When configured for monitor mode device parameters are protected and the system operator only has access to virtual control panels and amplifier monitor functions.

Parameter sets provide the ability to program and recall system settings ranging from an individual signal processing parameter to a complete system setup; while Group controls provide master volume control of multiple gains, or control of multiple instances of the same signal processing function type. Both Parameter set and Group programming functions are easily mapped to the physical controls of a Bose control center, or may be invoked remotely using a standard serial protocol or general purpose inputs.

Smart Simulation programming enables designers to test and modify system control programming while off-line, eliminating the need to connect to the actual system to configure and test system control programming. Virtual control centers are included to test system operation, and all parameter set, group and general purpose input and outputs may be tested using the Smart Simulation.

#### **Minimum System Requirements**

The following are the minimum system requirements for ControlSpace® Designer™ 4.0

#### **Operating System:**

Microsoft Windows 7 (Home, Professional\* or Ultimate\*) Microsoft Windows XP Professional, Service Pack 2 (or later)

#### Processor

850 MHz Pentium® III (1.50 GHz Pentium M or Pentium 4 recommended)

#### RAM:

512MB of RAM available (1GB recommended)

#### Disc Space:

512MB of disk space available (1GB recommended)

#### **USB & Interfaces:**

A scroll-wheel mouse (highly recommended)

#### **Additional System Requirements:**

ControlSpace Designer v4.0 requires the installation of Microsoft .NET version 3.5.

Important note: ControlSpace Designer software is not fully tested for operation running on a virtual Windows machine using Apple® Macintosh® computers. For critical set up and control operations a standard Windows PC is recommended for use.

#### **Expansion Cards**

ControlSpace® ESP-880/1240/4120 Dante™ network card Provides Dante™ network connectivity for up to 32 channels of digital audio. Dual ports can be configured for switched (default) or redundant networking.

Product Code: 359842-0020

ControlSpace® ESP-880/1240/4120 network control card Adds a rear panel network connection to single-rack ControlSpace ESP processors. Allows network passthrough from the front-panel RJ-45 port.

Product Code: 359841-0010

## Architects' and Engineers' Specifications

The engineered sound processor shall be an open-architecture audio signal processor supporting 12 analog microphone/line inputs, 4 analog line outputs, 8-channel Bose ESPLink output, and optional 32-channel audio network connectivity through one expansion card slot.

The digital signal processing shall be performed by a Texas Instruments® brand OMAP-L137 DSP+ARM chip running at 456 MHz, supporting both fixed and floating-point calculations at 6.4 GIPS / 4.8 GFLOPS, and utilizing a total of 64MB of RAM (42 seconds of buffer) for delay operations. All processing shall be done at 32-bit resolution, and audio sampling shall be at 48 kHz/24-bit. System latency, from input to output, shall not exceed 860 microseconds.

The processor shall include a built-in ESPLink 8-channel optical output and a user-upgradeable expansion slot accommodating one optional rear-panel network card. Card offerings shall include a basic ControlSpace network card and two audio network cards, Dante and AVB. The rear panel network card shall support both streaming audio and control over the same network connection. The total channel capacity of the processor shall be 64 audio channels.

The front panel shall include LED indication for POWER, SIGNAL, ETHERNET and SERIAL. The processor shall feature a front-panel Ethernet connection for standalone access or maintenance functions. The front panel connector shall have the capability to bridge to any rear panel network connection and be disabled in software.

Design, configuration and real-time control/monitoring shall be provided through any active network port and Bose ControlSpace Designer™ software. The PC-based ControlSpace Designer software shall enable the following minimum set of processing modules: Bose professional loudspeaker EQs, crossovers, graphic and parametric EQs, routers, delays, matrix mixers, automatic microphone mixer, signal generators, meters, compressor/limiters, duckers, automatic gain controls, gate, room combiner and source selectors. The software shall allow full IP addressability of the processor with password protection of system files.

The engineered sound processor shall include external control capability through serial (RS-232 or Ethernet port), Bose CC-16 device control, five general-purpose control outputs and five general-purpose inputs. The engineered sound processor shall support up to 16 Ethernet-based control centers, up to 15 Bose CC-16 zone controllers, and multiple volume and switch-based selector controllers using the onboard GPI connections.

All information subject to change without notice.

® 2013 Bose Corporation
All trademarks are those of their respective owners.



All signal-processing modules, parameter sets and groups shall be directly controllable by Bose user interfaces, generic switches and 10k potentiometers, and third-party control systems (using a published serial protocol). It shall also be possible to flag signal processing modules in the design file for which asynchronous serial communication feedback can be requested by external control system devices. The processor shall provide a real-time clock (RTC) by which automated events can be scheduled using the configuration software.

The processor shall be constructed of painted steel with a black durable chassis finish and brushed aluminum front panel. The processor shall allow for 19-inch (483 mm) EIA-310 standard rack mounting using the pre-installed rack ears. The processor dimensions shall be 1.7 inches in height (44 mm, 1RU) and 8.5 inches (215 mm) in depth. The processor shall weigh 5.8 pounds (2.6 kg).

The processor shall have a universal auto switching power supply capable of accepting input voltages from 85 VAC to 264 VAC, 50 Hz to 60 Hz, and be able to operate in ambient temperatures up to 122°F (50°C). Power consumption shall be less than 25 W. Certifications shall include cUL, C-Tick, PSE and IEC/EN 60065, and have a CB report including all country deviations. The processor shall meet FCC Class A, Canadian ICES-003 Class A and EN55103-1 and EN55103-2 EMC requirements.

The engineered sound processor shall be the Bose ControlSpace ESP-1240 engineered sound processor.

### Safety and Regulatory Compliance

The ControlSpace ESP-1240 engineered sound processor meets cUL (UL 60065 7th edition), C-Tick, PSE and IEC/EN 60065 7th edition, and has a CB report including all country deviations. It meets FCC Class A, Canadian ICES-003 Class A and EN55103-1 and EN55103-2 EMC requirements.

### **Product Codes ESP-1240**

ControlSpace ESP-1240 120V - US	359869-1110
ControlSpace ESP-1240 230V – EU	359869-2110
ControlSpace ESP-1240 100V – JPN	359869-3110
ControlSpace ESP-1240 230V – UK/	359869-4110
Sing	
ControlSpace ESP-1240 240V - AU	359869-5110

#### **Accessories**

ControlSpace CC-64 control center	041760
ControlSpace CC-16 zone controller	041761
ControlSpace CC-4 room controller	042023
ControlSpace® CC-PS1 universal	371407-0010
power supply	
Volume control with A/B switch user	041967
interface	
Volume control user interface	041966



